

Merit Badge Workbook



This workbook can help you but you still need to read the merit badge pamphlet.

This Workbook can help you organize your thoughts as you prepare to meet with your merit badge counselor. You still must satisfy your counselor that you can demonstrate each skill and have learned the information. You should use the work space provided for each requirement to keep track of which requirements have been completed, and to make notes for discussing the item with your counselor, not for providing full and complete answers. If a requirement says that you must take an action using words such as "discuss", "show", "tell", "explain", "demonstrate", "identify", etc, that is what you must do.

Merit Badge Counselors may not require the use of this or any similar workbooks.

No one may add or subtract from the official requirements found in Scouts BSA Requirements (Pub. 33216 – SKU 653801). The requirements were last issued or revised in <u>2019</u> • This workbook was updated in <u>June 2020</u>.

Scout's Name:		Unit:	
Counselor's Name:	Phone No.:		Email:

http://www.USScouts.Org • http://www.MeritBadge.Org

Please submit errors, omissions, comments or suggestions about this <u>workbook</u> to: <u>Workbooks@USScouts.Org</u> Comments or suggestions for changes to the <u>requirements</u> for the <u>merit badge</u> should be sent to: <u>Merit.Badge@Scouting.Org</u>

- 1. Do THREE of the following:
 - a. Name three types of modern freight trains.

1.	
2.	
3.	

Explain why unit trains are more efficient than mixed freight trains.

b. Name one class I or regional railroad._

Explain what major cities it serves, the locations of major terminals, service facilities and crew change points, and the major commodities it carries.


Workbook © Copyright 2020 - U.S. Scouting Service Project, Inc. - All Rights Reserved Requirements © Copyright, Boy Scouts of America (Used with permission.)

This workbook may be reproduced and used locally by Scouts and Scouters for purposes consistent with the programs of the Boy Scouts of America (BSA), the World Organization of the Scout Movement (WOSM) or other Scouting and Guiding Organizations. However it may NOT be used or reproduced for electronic redistribution or for commercial or other non-Scouting purposes without the express permission of the U. S. Scouting Service Project, Inc. (USSSP).

__ _

c. Using models or pictures, identify 10 types of railroad freight or passenger cars. Explain the purpose of each type of car.





d. Explain how a modern diesel or electric locomotive develops power.

Explain the terms dynamic braking and radial steering trucks.

Dynamic braking:	
Radial steering trucks:	

2. Do the following:

a. Explain the purpose and formation of Amtrak.

Purpose:	
i uipusu.	
Formation:	
FUIIIauuii.	

Explain, by the use of a timetable, a plan for making a trip by rail between two cities at least 500 miles apart. List the times of departure and arrival at your destination, the train number and name, and the type of service you want.

Depart Location	Time	Arrival Location	Time	Train#	Service

b. List and explain the various forms of public/mass transit using rail.

3. Do ONE of the following:

c a. Name four departments of a railroad company. Describe what each department does.



Г

_ _

c b. Tell about the opportunities in railroading that interest you most and why.

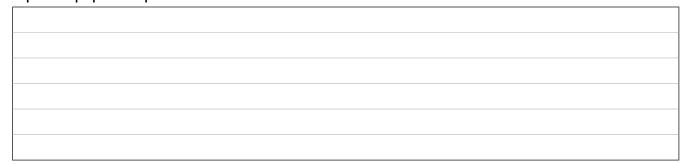
c c. Name four rail support industries. Describe the function of each one.



c d. With your parent's and counselor's approval, interview someone employed in the rail industry. Learn what that person does and how this person became interested in railroading.


Find out what type of schooling and training are required for this position.

4. Explain the purpose of Operation Lifesaver and its mission.



5. Do THREE of the following:


c a. List five safety precautions that help make trains safer for workers and passengers.



c b. Explain to your merit badge counselor why safety around rights-of-way is important.

__ _

c c. List 10 safety tips to remember when you are near a railroad track (either on the ground or on a station platform) or aboard a train.



c d. Tell your counselor about the guidelines for conduct that should be followed when you are near or on railroad property.

Explain the dangers of trespassing on railroad property.

c e. Tell what an automobile driver can do to safely operate a car at grade crossings, and list three things an automobile driver should never do at a grade crossing.

Safely operate a car:

What a driver should never do at a grade crossing.



6. Explain the appearance and meaning of the following warning signs and devices: advance warning sign, pavement markings, crossbucks, flashing red lights, crossing gates.

	Appearance	Meaning
Advance warning sign:		
Pavement markings:		

Crossbucks:	
Flashing red lights:	
.	
Crossing gates:	

7. Do EACH of the following:

a. Explain how railroad signals operate and show two basic signal types using color or configuration.

b. Explain the meaning of three horn signals.

1		
••		
	1	
	1	
-		
2		
2.		
2.		
2.		
2.		
2.		
2.		
2.		
2.		
2.		
2.		
2.		
2.		
2.		
2.		
2.		
2.		
2.		
2.		
2.		
2.		
2.		
2.		
2.		
2.		
2.		
2.		
2.		

3.	

c. Describe a way to signal a train for an emergency stop.

d. Explain the use and function of the EOTD (end-of-train device) or FRED (flashing rear end device) used on the last car of most freight trains.

- 8. Select ONE of the following special-interest areas and complete the requirements.
 - c a. Model Railroading With your parent's and counselor's approval, do TWO of the following:
 - C 1. Draw a layout of your own model railroad or one that could be built in your home. Design a point-to-point track or loop with different routings. Include one of the following: turnaround or terminal or yard or siding.



Rail	Iroading
, can	nouunig

	Gauge	Name	Scale	Track Gauge		
1						
2						
3						
4						
	ntify the scale of four mod	el cars or locomotives				
	Identify the scale of four model cars or locomotives. Locate the website of four model railroad-related manufacturers or magazine publishers. Print information their products and services and discuss the information with your counselor.					
] 5. Bui	ld one railroad structure (f	rom scratch or using a kit)	, paint and weather the s	structure, mount it on		
•		the surrounding area on the				
	ne or with others. build a r	nodel railroad or modular		ind scenery. Make		
مام			at you onloyed most			
eleo		erate a train. Describe wh	nat you enjoyed most.			
eleo			nat you enjoyed most.			
eleo			nat you enjoyed most.			
eleo			nat you enjoyed most.			
elec			nat you enjoyed most.			
			nat you enjoyed most.			
			nat you enjoyed most.			
			nat you enjoyed most.			
			nat you enjoyed most.			
			nat you enjoyed most.			
			nat you enjoyed most.			
			nat you enjoyed most.			
	ctrical connections and op	erate a train. Describe wł				
] 7. Par	ticipate in a switching con	erate a train. Describe wh	and record your time.			
] 7. Par] 8. Exp	ticipate in a switching con	erate a train. Describe wł	and record your time. g a model railroad by usi	ing direct current, and		
] 7. Par] 8. Exp	ticipate in a switching con	erate a train. Describe wh	and record your time. g a model railroad by usi	ing direct current, and		
] 7. Par] 8. Exp	ticipate in a switching con	erate a train. Describe wh	and record your time. g a model railroad by usi	ing direct current, and		
] 7. Par] 8. Exp	ticipate in a switching con	erate a train. Describe wh	and record your time. g a model railroad by usi	ing direct current, and		
] 7. Par] 8. Exp	ticipate in a switching con	erate a train. Describe wh	and record your time. g a model railroad by usi	ing direct current, and		
] 7. Par] 8. Exp	ticipate in a switching con	erate a train. Describe wh	and record your time. g a model railroad by usi	ing direct current, and		
] 7. Par] 8. Exp	ticipate in a switching con	erate a train. Describe wh	and record your time. g a model railroad by usi	ing direct current, and		
] 7. Par] 8. Exp	ticipate in a switching con	erate a train. Describe wh	and record your time. g a model railroad by usi	ing direct current, and		
] 7. Par] 8. Exp	ticipate in a switching con	erate a train. Describe wh	and record your time. g a model railroad by usi	ing direct current, and		

Railroad

Πb).	Railfanning - With	your parent's and	counselor's approval,	do TWO of the following:
~			Jean panente anna		

Deilfer	Scout's Name:
	ning - With your parent's and counselor's approval, do TWO of the following:
☐ 1.	Visit a railroad museum, historical display, or a prototype railroad-sponsored public event. With permission, photograph, videotape, or sketch items of interest. Explain what you saw and describe you photos, sketches, or videotape.
2.	Purchase tickets and ride a scenic or historic railroad. Under supervision, photograph the equipment a discuss with your counselor the historic significance of the operation.
3.	Locate the website of four rail historical groups, then find information on the history of the rail preservat operations and purpose of each group. Talk with a member of one of the groups and find out how you might help.
4.	Plan a trip by rail between two points. Obtain a schedule and explain when the train should arrive at two intermediate points. Purchase the tickets and make the trip. Explain to your counselor what you saw.

When working on merit badges, Scouts and Scouters should be aware of some vital information in the current edition of the Guide to Advancement (BSA publication 33088). Important excerpts from that publication can be downloaded from http://usscouts.org/advance/docs/GTA-Excerpts-meritbadges.pdf.

You can download a complete copy of the Guide to Advancement from http://www.scouting.org/filestore/pdf/33088.pdf.