

# Citizenship in the Nation

# Merit Badge Workbook



This workbook can help you but you still need to read the merit badge pamphlet.

This Workbook can help you organize your thoughts as you prepare to meet with your merit badge counselor. You still must satisfy your counselor that you can demonstrate each skill and have learned the information. You should use the work space provided for each requirement to keep track of which requirements have been completed, and to make notes for discussing the item with your counselor, not for providing full and complete answers. If a requirement says that you must take an action using words such as "discuss", "show", "tell", "explain", "demonstrate", "identify", etc, that is what you must do.

#### Merit Badge Counselors may not require the use of this or any similar workbooks.

No one may add or subtract from the official requirements found in Scouts BSA Requirements (Pub. 33216 - SKU 653801).

The requirements were last issued or revised in 2005 • This workbook was updated in June 2020.

Counselor's Name: \_\_\_\_\_\_ Phone No.: \_\_\_\_\_ Email:

# http://www.USScouts.Org • http://www.MeritBadge.Org

Please submit errors, omissions, comments or suggestions about this workbook to: Workbooks@USScouts.Org Comments or suggestions for changes to the requirements for the merit badge should be sent to: Merit.Badge@Scouting.Org

1. Explain what citizenship in the nation means and what it takes to be a good citizen of this country.

What citizenship in the nation means:

What it takes to be a good citizen:

Discuss the rights, duties, and obligations of a responsible and active American citizen.

Rights:

Workbook © Copyright 2020 - U.S. Scouting Service Project, Inc. - All Rights Reserved Requirements © Copyright, Boy Scouts of America (Used with permission.)

This workbook may be reproduced and used locally by Scouts and Scouters for purposes consistent with the programs of the Boy Scouts of America (BSA), the World Organization of the Scout Movement (WOSM) or other Scouting and Guiding Organizations. However it may NOT be used or reproduced for electronic redistribution or for commercial or other non-Scouting purposes without the express permission of the U.S. Scouting Service Project, Inc. (USSSP).

### Duties,

Obligations:.			

# 2. Do TWO of the following:

🗌 а.	Visit a place that is lis	sted as a National Historic Land	dmark or that is on	the National Register	of Historic Places.	Tell
	your counselor what	you learned about the landmar	k or site and what y	you found interesting a	ibout it.	

b. Tour your state capitol building or the U.S. Capitol. Tell your counselor what you learned about the capitol, its function, and the history.

C. Tour a federal facility. Explain to your counselor what you saw there and what you learned about its function in the local community and how it serves this nation.

d. Choose a national monument that interests you.

Using books, brochures, the Internet (with your parent's permission), and other resources, find out more about the monument. Tell your counselor what you learned, and explain why the monument is important to this country's citizens.

3. Watch the national evening news five days in a row OR read the front page of a major daily newspaper five days in a row. Discuss the national issues you learned about with your counselor.

Choose one of the issues and explain how it affects you and your family.


- 4. Discuss each of the following documents with your counselor. Tell your counselor how you feel life in the United States might be different without each one.
  - a. Declaration of Independence


#### b. Preamble to the Constitution




#### c. The Constitution











5. List the six functions of government as noted in the preamble to the Constitution.

Function	Discuss with your counselor how these functions affect your family and local community.

# 6. With your counselor's approval, choose a speech of national historical importance.

Find out about the author, and tell your counselor about the person who gave the speech.

Explain the importance of the speech at the time it was given, and tell how it applies to American citizens today.

# Importance at the time:

# How it applies today:

Choose a sentence or two from the speech that has significant meaning to you, and tell your counselor why.

7. Name the three branches of our federal government and explain to your counselor their functions. Explain how citizens are involved in each branch. For each branch of government, explain the importance of the system of checks and balances.

Branch:	
Function:	
Citizen Involvement:	
Importance of Checks	
Importance of Checks & Balances:	

Branch:	
Function:	
Citizen Involvement:	
Importance of Checks & Balances:	
& Balances:	

8.

Branch:	
Function:	
Citizen Involvement:	
Importance of Checks	
& Balances:	
Name your two senators and	d the member of Congress from your congressional district.
Senator:	
Senator:	
Member of Congress:	
Write a letter about a na	ational issue and send it to one of these elected officials, sharing your view with him or her.
Show your letter and an	ny response you receive to your counselor.
	ges, Scouts and Scouters should be aware of some vital information in the current edition of
the Guide to Advancement	(BSA publication 33088).Important excerpts from that publication can be downloaded from ttp://usscouts.org/advance/docs/GTA-Excerpts-meritbadges.pdf.
	ete copy of the Guide to Advancement from <u>http://www.scouting.org/filestore/pdf/33088.pdf</u> .